Smart Energy Center





Higher Revenue

Battery Ready

•

Integrated energy storage interface

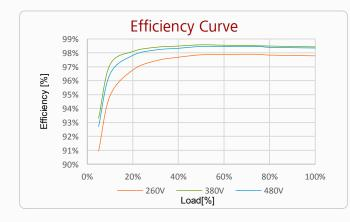
 High efficiency inverter topology, Max. Efficiency 98.6%, European Efficiency 98.0%

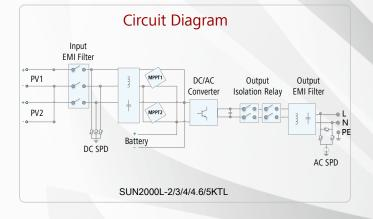
Simple & Easy

- 10.4kg, allows one person simple installation
- Optimized AC connector for quick wiring
- Supports one-click inverter configuration
- Supports one-click remote I-V curve diagnosis

Safe & Reliable

- IP65, Natural cooling
- Build-in DC and AC surge arresters





SUN2000L-2/3/4/4.6/5KTL

Technical Specification	SUN2000L-2KTL	SUN2000L-3KTL	SUN2000L-4KTL	SUN2000L-4.6KTL	SUN2000L-5KT
			Efficiency	1	
Max. efficiency	98.4%	98.5 %	98.6 %	98.6 %	98.6 %
European weighted efficiency	97.0 %	97.6 %	97.9 %	98 %	98 %
	Т	1	Input	1	
Recommended max. PV power	2660 Wp	3990 Wp	5400 Wp	6210 Wp	6750 Wp
Max. input voltage			600 V		
Operating voltage range ¹	90 V~ 600 V				
Start-up voltage	120 V				
Full power MPPT voltage range	120V~480 V	160 V~480 V	210 V~480 V	260 V~480 V	260 V~480 V
Rated input voltage	380 V				
Max. input current per MPPT			11 A		
Number of MPP trackers			2		
Max. number of inputs per MPPT			1		
			Output (Single Phase)	_	
Rated output power	2000 W	3000 W	4000 W	4600 W	5000 W
Maximum apparent power	2200 VA	3300 VA	4400 VA	4600 VA	5500 VA
Rated output voltage			220 V / 230 V / 240 V		
Rated AC grid frequency	50 Hz / 60 Hz				
Maximum output current	10 A	15 A	20 A	23 A	25 A
Adjustable power factor		1	0.8 leading 0.8 lagging	1	
Max. total harmonic distortion			≤ 3 %		
	1		Protection		
Anti-Islanding protection			Yes		
DC reverse polarity protection			Yes		2010
Insulation monitoring			Yes		
DC surge arrester			Yes		
AC surge arrester			Yes		
Residual current monitoring			Yes		
AC overcurrent protection			Yes		
AC short-circuit protection			Yes		
AC over-voltage protection			Yes		
Over-heat protection			Yes		
			General Data		
Operating temperature range		-30 ~ +60 °C (Derating above 45°C @ Rate	ed output power)	
Relative operating humidity			0 %RH~100 %RH		
Operating altitude		0-4	000 m (Derating above 200)0m)	
Cooling			Natural Convection	, , , , , , , , , , , , , , , , , , ,	
Display			LED Indicators		
Communication			RS485, WLAN		
Weight (incl. mounting bracket)			10.4 kg		
Dimension (incl. mounting bracket)					
Degree of protection	375X375X161.5 mm IP65				
			Battery Compatibility		
Battery			LG Chem RESU 7H / 10H		
Voltage range			350~450 Vdc		
Max. current			10 A		
Communication			RS485		
Communication					
Safety		F	Standards Compliance	0.2	
	EN/IEC 62109-1, EN/IEC 62109-2 G83/2,G59/3, EN 50438, CEI 0-21, VDE-AR-N-4105, UTE C 15-712-1, AS 4777				

*1. The maximum input voltage and operating voltage upper limit will be reduced to 500 V when inverter connects and works with battery.

*2.Only applicable for PV string.

Smart PV Optimizer



Higher Revenue

- Max. efficiency 99.6%, weighted efficiency 99.0%
- Module-level MPP tracking, increase power yield by 5%-30%
- Allows more panels on each roof to achieve higher system yields

Simple & Easy

- Supports installation in shade prone areas and in different directions
- Quick frame mount at warehouse, less rooftop installation time
- Supports remote module-level monitoring & I-V curve diagnosis

Safe & Reliable

•

- IP68, support outdoor application
- Communication through DC Power Line Communication
- Single module shutdown capability to secure people and assets safety

Technical Specification	SUN2000P-375W		
	Input		
Rated input power	375 W		
Absolute maximum input voltage	80 V		
MPPT operating voltage range	10-80 V		
Max. input current	12 A		
Max. efficiency	99.6 %		
Weighted efficiency	99 %		
Overvoltage category	l		
	Output		
Max. output voltage	80 V		
Max. output current	15 A		
Output bypass	Yes		
	Standard Compliance		
Safety	IEC62109-1 (class II safety)		
RoHS	Yes		
	General Specification		
Maximum allowed system voltage	1000 V		
Communication	PLC		
Dimensions (W x L x H)	125*85*25.5 mm		
Weight (including cables)	0.7 kg		
Input connector	MC4		
Output connector	MC4		
Output wire length	47 in / 1.2 m		
Operating temperature/humidity range	-40 to 85 °C / 0-100 %		
Protection rating	IP68		
	PV System Design Using A SUN2000L Inverter		
Minimum String Length			
Maximum String Length	According to inverter design rules & PV module datasheet		
Maximum Power per String			



Smart PV Safety Box





Simple & Easy

- Communicate with optimizers through Power Line communication
- Support module-level real time monitoring & management

Safe & Reliable

- Single module shutdown capability to secure people and assets safety
- IP65, support outdoor application

Technical Specification	SmartPSB2000L		
	DC Input		
Maximum input voltage	1100 V		
Number of inputs	2		
Maximum input current per input	15 A		
	DC Output		
Maximum output voltage	1100 V		
Number of outputs	2		
Maximum output current per output	15 A		
	Features		
Module-level remote management	Yes		
Onsite master module shutdown	Yes		
Remote auto module shutdown	Yes		
	General Specification		
Dimensions ($HxWxD$)	148 x 148 x 38 mm		
Weight	3 kg		
Display	LED		
Communication	PLC, RS485		
Input type	HH4		
Operating temperature range	-30 to 60 °C		
Protection rating	IP65		







Copyright © Huawei Technologies Co., Ltd.2017. All rights reserved. No part of this document may be reproduced or transmitted in any form or by any means without prior written consent of Huawei Technologies Co., Ltd.

Trademark Notice

, HUAWEI and We are trademarks or registered remarks of Huawei Technologies Co., Ltd. Other trademarks, product service and company names mentioned are the property of their respective owners.

General Disclaimer

The information in this document may contain predictive statements including, without limitation, statements regarding the future financial and operating results, future product portfolio, new technology, etc. There are a number of factors that could cause actual results and developments to differ materially from those expressed or implied in the predictive statements. Therefore, such information is provided for reference purpose only and constitutes neither an offer nor an acceptance. Huawei may change the information at any time without notice.

Huawei technologies (Australia) Pty Ltd

Level 6, Tower B, 799 Pacific Highway, ChatswoodNSW 2067 Tel: 9928 3888 or 9928 3921 Fax: 9510 2477 au_inverter_support@huawei.com

HUAWEI TECHNOLOGIES CO.,LTD

Huawei Industrial Base Bantian Longgang Shenzhen 518129,P.R.China Tel.:400-822-9999 Version No.:01-(20170728) solar.huawei.com



Huawei SUN2000 Series Products Warranty and Service Condition

(Network Energy Inverter Products)

Huawei Brand Service





Huawei Solar Inverter Series Warranty and Service Conditions

These warranty and service conditions apply to the following

products:

- > SUN2000L-2/3/4/4.6/5KTL
- > SUN2000P-375W
- SmartPSB2000L



Warranty period:

Warranty Period					
Product	Warranty Commencement	Warranty Period			
SUN2000L Series Products	Warranty commences from the 90th day after the date of the product shipment from Huawei, or the date on which Huawei receives a service request for this product, whichever is earlier	60 months Spare part, Logistic, Replacement fare	60 months Spare part only		
SUN2000P-375W Smart PV Optimizer		25 years	-		
SmartPSB2000L Smart PV Safety Box		60 months	-		



Warranty services:

Warranty Services						
	Service Classification	Service Content	Availability			
Warranty Service		Help Desk	Tel: 1800046639			
			E-mail: au_inverter_support@huawei.com			
			09:00 to 18:00 Monday to Friday			
	Demote Ormeret		(Business Days only)			
	Remote Support	Remote Technical				
		Support	5*8h (response within 30Min)			
		Online Technical	http://e.huawei.com/en/service-hotline			
		Support				
	Hardware Support	Hardware support	2 Business Days-Shipment*			
		Replacement Fare	165AUD/incident of Replacement, 25AUD			
			per additional unit from same project			

Huawei provides remote support and hardware support for solar inverter maintenance.

*Exlcudes travelling time if required

> Remote Support

Remote Support means Huawei provides solutions for technical enquiries or problems relating to the solar inverter products under warranty by telephone or e-mail. It includes Help Desk, Remote Technical support and Online Technical Support (<u>http://e.huawei.com/en/service-hotline</u>).

 Help Desk provides technical support to Huawei's customers for solar inverter products.

Tel: 1800046639; Email: au_inverter_support@huawei.com

 Remote Technical Support includes technical enquiry and problem handling. The technical enquiry service provides consultation services in respect of Huawei inverter products. The problem handling service is to provide solutions to customers for inverter-related problems.

Hardware Support

During the Warranty Period, Huawei guarantees that all solar inverter hardware purchased shall be from defects in material, fabrication and workmanship.



Huawei Solar Inverter SUN2000 Series Products Warranty and Service Conditions

- Solar inverter products that are defective in material, fabrication or workmanship or do not meet the published specifications shall be replaced free of charge.
- Huawei will send the replacement device to the customer site within 2 Business Days after device fault being confirmed. After receiving the replacement device, customer should return the defective device (packed in the packaging from the replacement device) within 15 Business Days of receipt of the replacement device. Defective devices not returned in time for any reason may be charged for.
- The replacement device provided by Huawei will be functionally equivalent to the customer's defective device (in features, functions, compatibility, provided with default software version).
- The replacement device provided by Huawei will have a Warranty Period of twelve (12) months from the date of receipt by the customer, or the remainder of the original device warranty period, whichever is longer.
- Huawei will bear the costs of on-site attendances, if applicable.

Disclaimer:

- All above mentioned warranty and support services apply only to SUN2000 Series Products.
- Accessories and consumable parts, including but not limited to cables and connectors, are not covered by the warranties and services set out above.
- If Huawei cannot fulfill its service commitments within the committed time period due to non-Huawei causes, Huawei should be exempted from responsibilities and related compensations on the fulfillment of the SLA commitments. If on-site service is required, traveling time should be excluded from the SLA time.
- > Warranties and services shall not apply in the following circumstances:
 - Damage as a result of force majeure (natural disasters, fires and wars).
 - Damage as a result of natural wear and tear.
 - Direct damage caused by failure to meet system requirements provided in writing including site running environment or external electricity parameters.



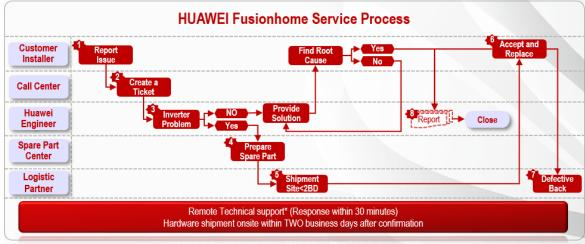
Huawei Solar Inverter SUN2000 Series Products Warranty and Service Conditions

- Damage from lightning due to unsuitable system design.
- Large scale damage to hardware or data due to customer's negligence, inappropriate operation or intentional damage.
- Damage caused by non-compliance with the operation manual of the equipment.
- System damage caused by the customer or third parties, including relocation and installation of the system not in compliance with Huawei's requirements or instructions.
- Damage caused by adjustment, change or removal of identification marks not in compliance with Huawei requirements or instructions.
- System damage directly caused by problems in customer's infrastructure.

Huawei Service Organization

Huawei has built up an extensive service organization world-wide. We are serving our customers with warranty services and spare parts for a wide range of technologies.

For support of the warranty services for SUN2000 products, Huawei has defined a support organization to support the process as depicted below:



^{*} Basic Service Level Agreement (SLA) included in the warranty: 2bdx9h